

Synthesis, Characterization and Biological Activity of Some new 1,3,4-Oxadiazole and β-Lactams from poly Acryloyl chloride

Sura S. Raoof

Department of Pharmaceutical Chemistry, College of pharmacy, AL-Mustansiriyah University

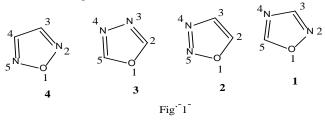
Abstract:

In this work the new poly acryloyl chloride derivatives by reaction with hydrazine hydrate in presence of triethyl amine (Et_3N) and DMSO as a solvent to prepare polymer (1). These derivatives polymers were synthesized by two parts. The first part(I) was included to formation of Schiff base polymers (2-5) by treatment polymer (1) with various aldehydes and ketones in presence DMSO as a solvent and glacial acetic acid. Then treatment the prepared polymers (2-5) with chloroacetyl chloride, triethyl amine and 1,4-dioxane as a solvent to product β - Lactam polymers (6-9). The second part (II) was reaction of polymer (1) with different aromatic carboxylic acid in presence POCl₃, triethyl amine and DMSO as a solvent to prepared 1,3,4-oxadiazole polymers (10-12). All the newly prepared polymers were identified by physical properties, FT-IR, softening point, screened antibacterial studies and some of them ¹H-NMR.

Key word: poly acryloyl chloride , Schiff base , β -Lactam and 1,3,4-oxadiazole

INTRODUCTION:

Poly acryloyl chloride can be prepared be reaction poly acrylic acid with thionyl chloride ^[1]. Also, can be prepared Poly acryloyl chloride by exposure Acryloyl chloride by UV light in quartz tubes to formation linear polymer at room temperature ^[2-3]. In (1864), Schiff who prepared a new compound called Schiff base or imine, it has been obtained by condensation of aliphatic or aromatic aldehydes or ketones with primary aliphatic or aromatic amine or amino acid^[4]. They contain an isomethine group (-N=C-)^[5]. Schiff base derivatives have consistently attracted scientific and practical interest because of their widely varying chemical properties, synthetic versatility, and pharmacological activities, such as antitumor. antibacterial, antifungal herbicidal and activities^[6]. Monocyclic β -lactam (2-azetidinone) is the main feature of the most of the penicillin's cephalosporins and other antibiotics^[7] such as antifungal, antitubercular, antitumor, cholesterol absorption inhibition and enzyme inhibition activity^[8]. 1,3,4-Oxadiazole is a heterocyclic compound containing an oxygen atom and two nitrogen atoms in a five-membered ring, it is derived from furan by substitution of two methylene groups (=CH) with two pyridine type nitrogen (-N=)^[9]. There are four possible isomers of oxadiazole (1, 2, 3, 4) depending on the position of nitrogen atom in the ring and are numbered as shown in Fig. 1:



1,3.4-Oxadiazole has a wide range of variety of biological activities, such as analgesic, anti-inflammatory, anti-bacterial and anti-tubercular activity^[10].

EXPERIMENTAL A) Supplied chemicals:

The chemicals such as Poly acryloyl chloride, DMSO, Phosphoryl chloride, Different aldehydes and ketones, hydrazine etc. were of Merck product, BDH, sigma Aldrich, Fluke, GCC companies.

B) Instruments:

- 1)Softening points were determined using thermal microscope(kofler-method) . Reichert thermosvar.SP.10/0.25,160.
- 2)The FT-IR spectra were recorded in KBr pellets using FT-IR shimadzu FTIR-8400 Fourier transform Infrared spectrophotometer.
- 3)The 1H-NMR Spectra were recorded on Bruker 300M Hzistrument using DMSO-d6 as solvent and TMS as internal reference measurements spectrophotometer and chemical shifts were expressed in ppm.

C) Experimental methods: First part(I):

Preparation of Poly [N- acryl hydrazine] (1)^[11]:

To a mixture of poly (acryloyl chloride) (0.01mole) in Dimethyl sulfoxide (DMSO) (10ml), hydrazine hydrate (90%) (0.01mole) was added and the reaction mixture was heated under reflux for (7 hrs). The solvent was then evaporated and the product was cooled, filtered and recrystallized by using ethanol. The physical properties of polymer (1) is listed in table (1).

Preparation of Poly[N-(substituted imine) acryl amide] [poly Schiff bases] (2-5)^[12]:

To a stirred solution of polymer (1) (0.01mole) in Dimethyl sulfoxide (DMSO) (10ml) was added different aldehydes and ketones (0.01 mole) and glacial acetic acid (1ml). The mixture was refluxed for (6hrs) and cooled. The precipitate was filtered and crystallized from an appropriate solvent. The physical properties of polymers (2-5) is listed in table (1).

$$R_2^{=}$$
 $(CH_2 - CH)$

Table (1): Physical properties of compounds [1-12].

² n\ ²	/			
Comp .No	Comp. Structure	S. P C ⁰	Yield %	Color
1	$R_2 = C = NHNH_2$	190-198	42	Off white
2	R_2 C NHN C OCH_3 OCH_3 OH	212-220	56	yellow
3	$R_2 - C - NHN = C - CI$	177-186	47	Light brown
4	$R_2 - C' - NHN = C - OH$	243-249	52	Light yellow
5	$\begin{array}{c} & & & \\ & & & & \\ & & & \\ & & & \\ & & & \\ & & & \\ & & & \\ & & & \\ & & & \\ & & & \\ & & & & \\ & & & \\ & & & \\ & & & \\ & & & \\ & & & \\ & & & \\ & & & \\ & &$	245-251	66	brown
6	$R_2 - C - H - N - H - OCH_3$	oil	55	Dark brown
7	$R_2 - C - H - C - C - C - C - C - C - C - C$	oil	67	orange
8	$\begin{array}{c} O \\ R_2 - C \\ \hline \end{array} \\ \hline \end{array} \\ \begin{array}{c} O \\ H_{-N} \\ \hline \\ O \\ \hline \\ C \\ \hline \end{array} \\ \begin{array}{c} O \\ H_{-N} \\ \hline \\ O \\ \hline \\ C \\ \hline \end{array} \\ \begin{array}{c} O \\ O \\ \hline \\ O \\ \hline \end{array} \\ \begin{array}{c} O \\ O \\ \hline \\ O \\ \hline \\ \hline \end{array} \\ \begin{array}{c} O \\ O \\ \hline \\ O \\ \hline \\ O \\ \hline \end{array} \\ \begin{array}{c} O \\ O \\ \hline \\ O \\ \hline \end{array} \\ \begin{array}{c} O \\ O \\ \hline \\ O \\ \hline \end{array} \\ \begin{array}{c} O \\ O \\ \hline \\ O \\ \hline \end{array} \\ \begin{array}{c} O \\ O \\ \hline \\ O \\ \hline \end{array} \\ \begin{array}{c} O \\ O \\ \hline \\ O \\ \hline \end{array} \\ \begin{array}{c} O \\ O \\ \hline \\ O \\ \hline \end{array} \\ \begin{array}{c} O \\ O \\ \hline \end{array} \\ \begin{array}{c} O \\ O \\ \hline \\ O \\ \hline \end{array} \\ \begin{array}{c} O \\ O \\ \end{array} \\ \begin{array}{c} O \\ O \\ \end{array} \\ \end{array} \\ \begin{array}{c} O \\ O \\ \end{array} \\ \begin{array}{c} O \\ O \\ \end{array} \\ \end{array} \\ \begin{array}{c} O \\ O \\ \end{array} \\ \begin{array}{c} O \\ O \\ \end{array} \\ \end{array} \\ \begin{array}{c} O \\ O \\ \end{array} \\ \end{array} \\ \begin{array}{c} O \\ O \\ \end{array} \\ \end{array} \\ \begin{array}{c} O \\ O \\ \end{array} \\ \end{array} \\ \begin{array}{c} O \\ O \\ \end{array} \\ \end{array} \\ \begin{array}{c} O \\ O \\ \end{array} \\ \end{array} \\ \begin{array}{c} O \\ O \\ \end{array} \\ \end{array} \\ \begin{array}{c} O \\ O \\ \end{array} \\ \end{array} \\ \begin{array}{c} O \\ O \\ \end{array} \\ \end{array} \\ \end{array} \\ \begin{array}{c} O \\ O \\ \end{array} \\ \end{array} \\ \end{array} \\ \begin{array}{c} O \\ O \\ \end{array} \\ \end{array} \\ \end{array} \\ \begin{array}{c} O \\ O \\ \end{array} \\ \end{array} \\ \end{array} \\ \end{array} \\ \begin{array}{c} O \\ O \\ \end{array} \\ \end{array} \\ \end{array} \\ \end{array} \\ \end{array} \\ \end{array} \\ \begin{array}{c} O \\ O \\ \end{array} $ \\ \begin{array}{c} O \\ O \\ \end{array} \\	oil	52	Off white
9	$\begin{array}{c} O \\ R_2 - C \\ \end{array} \begin{array}{c} H_1 \\ H_2 \\ H_$	oil	45	brown
10	$R_2 \xrightarrow{N-N} NH_2$	178-184	63	yellow
11	$R_2 \xrightarrow{N-N} NO_2$	217-223	67	Dark red
12	$R_2 \xrightarrow{N-N} OCH_3$	237-243	59	Dark brown

Preparation of Poly β -lactams (6-9)^[13]:

The polymers (2-5) (0.01mole) ,chloroacetyl chloride (0.01mole), Et₃N and dry1,4-dioxan (30ml) at (10° C) were stirred for (20hrs). The reaction mixture was kept aside for 4 days at room temperature. The product was filtered, dried and recrystallized from ethanol. The physical properties of polymers (6-9) is listed in table (1).

Second part(II):

Preparation of Polymer (10-12)^[14]:

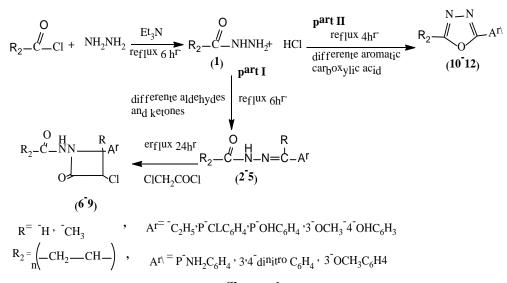
A mixture of polymer (1) (0.01mole) and different aromatic acid (0.01 mole) in Dimethyl sulfoxide (DMSO)(10ml) as a solvent containing phosphorus oxychloride (POCl₃) (0.01mole) as a catalyst was refluxed for (5hrs.) at $(110~^{0}\text{C})$. The mixture was cooled and poured into crushed ice and made basic by 10 % KOH. The resulting solid was, filtered, and the separated product was purified by recrystallization from ethanol. The physical properties of polymers (10-12) is listed in table (1).

RESULTS AND DISCUSSION:

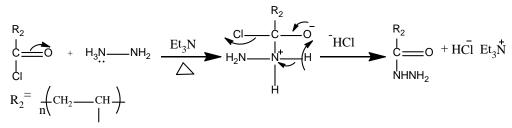
The general reaction was summarized in Scheme (1): Polymer (1) was prepared via the reaction of the poly acryloyl chloride with acid hydrazide in the presence of Dimethyl sulfoxide (DMSO) as a solvent and triethyl amine (Et_3N) as a catalyst. All physical properties for Poly [N- acryl hydrazine] (1) is listed in tables (1). FT-IR data of polymer (1) clearly shows a strong bands at 3160cm^{-1} for v(NH), 3350cm^{-1} for v(NH2),1620cm⁻¹ for v(C=O) amide, these and other bands shown in table (2). The mechanism of the reaction involves a nucleophilic attack on the carbonyl as shown in scheme-2-^[15]:

Polymers (2-5) were prepared by refluxing polymer (1) with different aldehydes and ketones in dimethyl sulfoxide (DMSO) as a solvent in presence glacial acetic acid as a catalyst. All physical properties for polymers (2-5) are listed in table (1). FT-IR data of polymer (2-5)

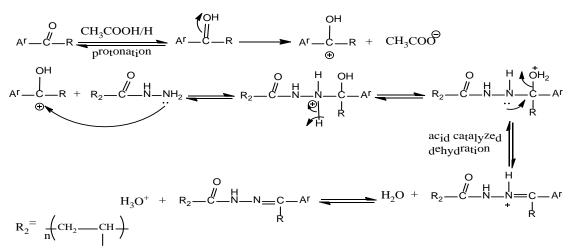
clearly shows a strong band at (3217-3288) cm⁻¹ for v(NH), (1657-1685) cm⁻¹ for v(C=O) amide, these and other bands shown in table (2). ¹⁻H-NMR spectrum of compound (4) was show bands at δ 1.5 for (d,2H, -CH₂), δ 2.6 for (t, 1H, -CH), δ 7 for (s,1H, NH), δ 2.3 for (s, 3H,-CH₃), δ 5.3 for (s, 1H,OH) and δ 7.8 due to (s,4H, HAr). The mechanism of the reaction involves a nucleophilic attack on the carbonyl as shown in scheme -3-^[16]:



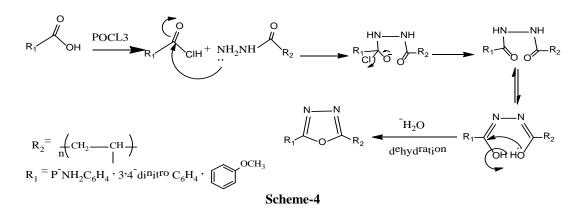
Shceme-1-



Scheme-2-



Scheme-3-



Polymers (2-5) in 1,4-dioxane were added to well-stirred mixture of chloroacetyl chloride and triethylamine to get polymers (6-9). All physical properties for polymers (6-9) are listed in table (1). FT-IR data of polymer (6-9) clearly shows a strong band at (3210-3290) cm⁻¹ for v(NH), (1629-1682) cm⁻¹ for v(C=O) amide, (1535-1567) cm⁻¹ for v(C=O) cyclic amide, these and other bands shown in table (2). Polymers (10-12) synthesized through acylation of acid hydrazide (polymer 1) by reaction with different carboxylic acid in presence phosphorus oxychloride (POCl₃) as a catalyst and using at $(110C^{0})$ temperature. All physical properties for polymers (10-12) are listed in table (1). FT-IR data of polymer (10-12) clearly shows a strong band at (1410-1435) cm⁻¹ for v(N-N), (1658-1670) cm⁻¹ for v(N=C), these and other bands shown in table (2). ¹⁻H-NMR spectrum of compound (11) was show bands at $\delta 1.3$ for (d,2H, -CH2), 82.9 for (t, 1H, -CH) and 88.9 due (s,4H ,HAr), ¹H-NMR spectrum of compound (12) was show

bands at $\delta 1.3$ for (d,2H, -CH₂), $\delta 2.5$ for (t, 1H, -CH), $\delta 3.7$ for (s,1H, -OCH₃) and $\delta 7.6$ due (s, 4H,HAr).The mechanism of the reaction involves a nucleophilic attack on the carbonyl as shown in scheme-4-^[17]:

Antimicrobial Activity:

The synthesized compounds were subjected to antimicrobial screening by disc diffusion method ^[18] at concentration using 5mmg filter paper disc and filled with (100,50) mg/ml of compounds. The antibacterial activity was tested against various gram positive [*Staphylococcus aureus and Staphococcus epidermis*] and Gramnegative[*E.Coli*] bacteria and anti-fungal activity against various fungal stains [*A.nigar*] compared with standard drug .The solvent (DMSO) was used as a negative control while ciprofloxacin(10mg/disc)was a used positive control, plates were incubated at 37C⁰ for 24 hr. The results were described in the table (3).

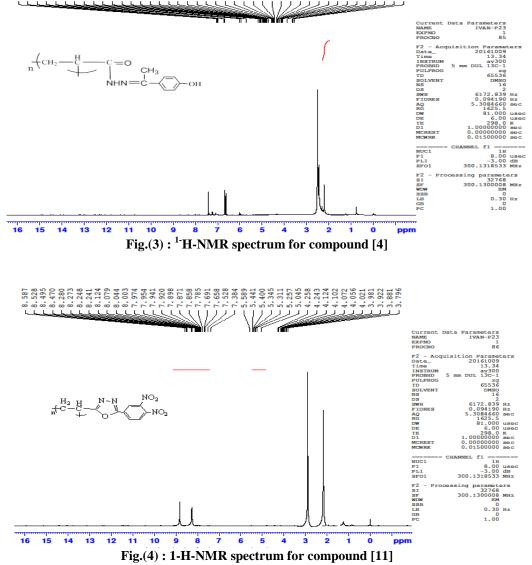
 Table [2]: FT-IR Spectral data of compounds [1 - 12] in cm⁻¹

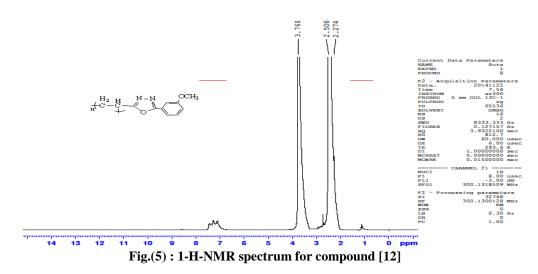
	FT-IR Spectral data cm ⁻¹									
Comp. No.	ν (N-H)	v (C-H) aliphatic	v (C-H) aromatic	v (C=O) amide	ν (N-N)	v (C=C) aromatic	Others band cm ⁻¹			
1	3160	2998	-	1620	1478	-	v(NH ₂)3350			
2	3217	2999	3160	1660	1410	1437	v(C-OH) phenolic 3500, v(N=C) 1620, v(C-O) 1263,v(C-N) 1313,v(O-CH3) 2845			
3	3288	2970-2999	3190	1685	1487	1525	v(C=N)1670, v(C-N) 1334,v(C-Cl) 779			
4	3219	2988-2990	3180	1657	1466	1502	v(OH)phenolic3346, v(C=N)1658,v(C-N) 1323			
5	3267	2999-2998	-	1660	1435	-	v(C=N)1667,v(C-N) 1313			
6	3223	2989-2993	3013	1678	1469	1454	v(OH)phenolic3516, v(C- O)1267,v(C-N) 1320, v(O-CH3) 2815 v(C-Cl) 733, v(C=O) cyclic amide 1535			
7	3290	2998-2999	3113	1682	1437	1517	v(C-N)1343,v(C-Cl) 756, v(C=O)cyclic amide 1567			
8	3212	2984-2991	3005	1673	1420	1539	v(OH)phenolic3379, v(C=O)cyclic amide 1558, v(C-N)1298, v(C- Cl)780			
9	3310	2999-2994	-	1629	1448	-	v(C=O)cyclic amide 1540, v(C- N)1398, v(C-Cl)771			
10	-	2981-2995	3010	-	1433	1587	v(NH ₂)3304, v(N=C) 1670, v(C- O)1224			
11	-	2914-2956	3003	-	1435	1571	v(C-NO ₂)1546, v(N=C) 1658, v(C- O) 1224			
12	-	2999-2990	3019	-	1410	1558	v(N=C) 1669, v(C-O) 1315, v(O- CH ₃)2825			

Comp.	Bacteria									Fungi		
	Gram (+)						Gram (-)			Anigan		
	Staphylococcus aureus			Staphococcus epidermis			E.Coli			A.nigar		
No.	conc.			con			conc.			Conc.		
	mg/ml		ciprofloxacin	mg/ml		ciprofloxacin	mg/ml		ciprofloxacin	mg/ml		ciprofloxacin
	100	50		100	50		100	50		100	50	
6	31	22	23	13	10	17	12	8	22	25	23	23
7	17	12	20	27	14	19	19	10	20	22	20	18
8	23	15	19	31	17	22	27	17	21	23	19	20
9	25	13	22	19	11	23	24	12	16	26	20	22
10	28	17	18	26	12	15	29	16	19	25	19	16
11	23	13	23	20	13	13	25	18	20	24	15	13
12	26	16	24	28	14	14	28	20	30	28	21	19
DMSO	-	-	_	-	-	-	-	-	_	-	-	-

Table [3]: Antibacterial effect of β-Lactams compounds [6-12]







REFERENCE:

- 1- L.A.R. Hall, W.J.Belanger, W.Kirk, Y & A. Sundstrum, J.Appl. Polym. Sci, 1959, 2,pag: 254.
- 2- R.C. Schutz, R.C.Etzer, W. Kern, Makrol.Chem., 1961, 42,189
- 3- Entesar O. AL- Tamimi and Samea'a J. AL- Biaty, Synthesis of Poly (N-Substituted imine) Acryl Amides derivatives from poly acryloyl hydrazine, National Journal of Chemistry, 21,2006,40-52.
- 4- Khalid.M .Mohamad Al-janaby and Ali.I.Mustafa.AL-Jobory, Synthesis and Biological testing of new 1,3- oxazepine derivatives of pharmaceutical interest, Kerbala Journal of Pharmaceutical Sciens,7,2014,1-10.
- 5- Ahlam Jameel Abdulghani and Rasha Khuder Hussain, Synthesis and Characterization of Schiff Base Metal Complexes Derived from Cefotaxime with 1H-indole-2,3-dione (Isatin) and 4-N,N-dimethylaminobenzaldehyde, Open Journal of Inorganic Chemistry,5, 2015,83-101.
- 6- Mostafa M. H. Khalil1, Eman H. Ismail1, Gehad G. Mohamed, Ehab M. Zayed and Ahmed Badr, Synthesis and characterization of a novel schiff base metal complexes and their application in determination of iron in different types of natural water, OJIC,2, 2012,13-21.
- 7- Vijay Kumar, M.M., Nagaraja, T.S., Shameer, H., Jayachandran, E. and Sreenivasa, G.M., N-Substituted-3-chloro-2-azetidinones: Synthesis and characterization of new novel anti-inflammatory agents, J. Pharm. Sci. & Res.,1(2), 2009,83-92.
- 8- Girija S. Singh*, Elbert Mbukwa, and Tshepo Pheko, Synthesis and antimicrobial activity of new 2-azetidinones from N-(salicylidene)amines and 2-diazo-1,2-diarylethanones ARKIVOC,ix, 2007, 80-90.
- 9- NAGARAJ, CHALUVARAJU K.C., NIRANJAN M.S. and KIRAN S., 1, 3, 4 OXADIAZOLE: A POTENT DRUG CANDIDATE WITH VARIOUS PHARMACOLOGICALACTIVITIES, Int J Pharm Pharm Sci,3, 2011,9-16.

- 10- Sabahat Zahra Siddiqui1, Aziz-ur-Rehman, Muhammad Athar Abbasi, Nadia Abbas, Khalid Mohammed Khan, Muhammad Ashraf and Syeda Abida Ejaz, Synthesis, characterization and biological screening of N-substituted derivatives of 5-benzyl-1,3,4oxadiazole-2yl-2"-sulfanyl acetamide, Pak. J. Pharm. Sci.,26(3), 2013,455-463.
- 11- Shetha F. Al-Zubiady, Zainab H. Kadhim Al-Khafaji, Iman M. Mohamed and Sahar T.Adday, Synthesis, Characterization and Biological Activates Studies of some New Derivatives From 2aminoo-5-mercapto-1, 3, 4-thiadiazole, Baghdad Science Journal, 15(1),2018, 48-56.
- Antigoni Kotali and Ioannis S. Lafazanis, Reactions of Nacylhydrazones with thionyl chloride, ARKIVOC, vi, 2003,91-94.
- 13- Mohammed R. Ahmad, Suaad M. H. Al-Majidi and Ayad Kareem Khan, Synthesis, Evaluation Antimicrobial Activity of Some New N-substituted Naphthalimides Containing Different Heterocyclic Rings, Iraqi Journal of Science, 54, 2013, No.4, 761-774.
- 14- P. PANNEERSELVAM and G. GEETE GANESH, Synthesis and Antimicrobial Screening of Some Novel 2, 5-Disubstituted 1, 3, 4oxadiazole Derivatives, E-Journal of Chemistry,8(S1), S149-S154.
- 15- E. O. AL- Tamimi , M.A.AL-Issa and S. J. AL- Biaty , Synthesis and Characterization of New Polyimide by Curing Poly Acryloyl Chloride with Different Amides, Baghdad Science Journal ,10(3),2013,686-298.
- 16- Dr. A. Xavier and N. Srividhya, Synthesis and Study of Schiff base Ligands, IOSR-JAC, 7,2014, 6-15.
- 17- Sunder Kumar Kolli , Synthesis, Characterization and Biological activity of Some new of Novel 1,3,4-oxidiazole Bearning thiophen-2-carboxylic acid , World Journal of Pharmacy and Pharmaceutical Sciences , 5, 2016,1800-1825.
- 18- Mounyr Balouiri ,Moulay Sadiki and Saad Koraichi Ibnsouda, Methods for in vitro evaluating antimicrobial activity: A review , Journal of Pharmaceutical Analysis, 6, 2016, 71-79.